

Molina Enhanced Care Management Provider Manual CCA Users Part 4

January 1, 2024



Table of Contents

Clinical Consultant Reviews	3
Clinical Consultant Reviews- Contact Forms	3
Transitions of Care	5
Transitions of Care - Contact Forms	12
Referrals	13
Referrals to Community Support Services	13
Community-Based Adult Services (CBAS) and In-Home Support Services (IHSS)	15
Community-Based Adult Services (CBAS) and In-Home Support Services (IHSS) – Los Angeles County	17
Community-Based Adult Services (CBAS) and In-Home Support Services (IHSS) – Sacramento County	20
Community-Based Adult Services (CBAS) and In-Home Support Services (IHSS) – San Diego County	22
Disenrolling Members from ECM	25
ECM Checklists	32
MIF Process Checklist	32
Enrollment Process Checklist	35
Grievance Process Checklist	38
Disenrollment Process Checklist	39
Molina ECM Reports	43
TCM Decrease Information	11



Clinical Consultant Reviews

Each ECM provider is required to have a Clinical Consultant on their care team to oversee the clinical aspects of the program. The Clinical Consultant should review the CA-HRA, additional assessments, care plan, participate in ICT meetings, and provide input during these discussions. Clinical reviews need to take place on a recurring basis (e.g., when ECM LCM is developing the care plan, or updating the care plan due to the member's change in condition or providing input during ICTs, etc.) and be documented via a contact form in CCA by either the Clinical Consultant or the ECM LCM, who can document on behalf of the Clinical Consultant. The ECM LCM is responsible for coordinating these ICT meetings.

This individual is responsible for the following:

- Ensuring clinical assessment elements leading to the creation of the plan of care are under the direction of an independently licensed clinician.
- > Review documentation and provide input as needed.
- Acting as the clinical resource for your team as needed.
- Assist with care coordination for members as needed.

This role must be filled by an independently licensed clinician who may be a primary care physician, specialist physician, psychiatrist, psychologist, pharmacist, registered nurse, advanced practice nurse, nutritionist, licensed behavioral health care professional, social worker, or other licensed behavioral health care professional. The licensure for your clinical consultant must be an active license in good standing in California.

Clinical Consultant Reviews- Contact Forms

Clinical consultant reviews must be documented via a Contact Form in CCA. The ECM LCM can document on behalf of the Clinical Consultant. Documentation of Clinical Consultant name, credentials, and review and input of the HRA and ICP (if the ECM LCM holds an appropriate clinical license, no clinical consultant review is required). Each HRA, assessment, ICP, or ICT meeting must include documentation of the review/input of the Clinical Consultant.

- Contact Type: Interdisciplinary Care Team
- Contact Date: Date clinical review occurred
- Contact Method: Select the appropriate contact method
- Contact Direction: Outbound
- Respondent: ECM Provider
- HIPAA Identity/Authority Verification: Member ID, DOB or Address, DOB or Member ID, Address
- Purpose of Contact: ICT Meeting, ECM, (any other valid service like Care Plan Development/ Revision if discussing care plan)
- The Outcome of Contact: Successful Contact
- Length of Contact: Time it took to complete the clinical review

Include in the contact form notes section the name of the Clinical Consultant who conducted the review, their credentials, and the outcome of the clinical review.

Below is an example of how to complete a Contact Form in CCA:



<u>Scenario #1:</u> Post-enrollment. ECM LCM presented the member's care plan to their Clinical Consultant. The Clinical Consultant reviewed the care plan.

Contact Form Fields	How to Complete the Contact Form Fields
Subject	ECM Program - Best ECM Provider Clinical Consultant Review 4/10/23
Contact Type	Interdisciplinary Care Team
Contact Date	04/10/2023
Contact Method	Phone
Contact Method Other	
Contact Direction	Outbound
Respondent	ECM Provider
Respondent Other	
HIPPA Identity/Authority	Address
Verification	DOB
	ECM
	Care Plan Development/ Revision
Purpose Of Contact	ICT Meeting
Purpose Of Contact Other	
Outcome Of Contact	Successful Contact
Outcome Of Contact Other	
Length Of Contact	45
Name of Provider	
Adult Day Healthcare	
Personal Care Assistance	
Behavioral Health	
Community Transition MFP	
HCBS Waiver	
Other Resources	
Specify Agency or Program	
Notes	On 4/10/23, I presented the care plan to our clinical consultant, Nadine Khan, RN. Nadine reviewed the care plan and had no additional feedback to provide. I will meet again with Nadine to discuss the member's progress next month.

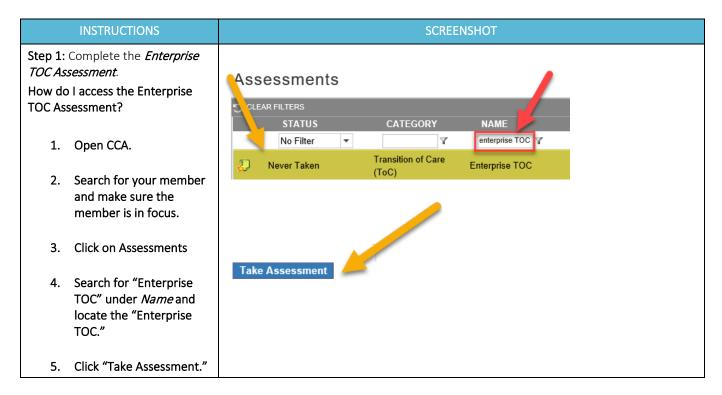


Transitions of Care

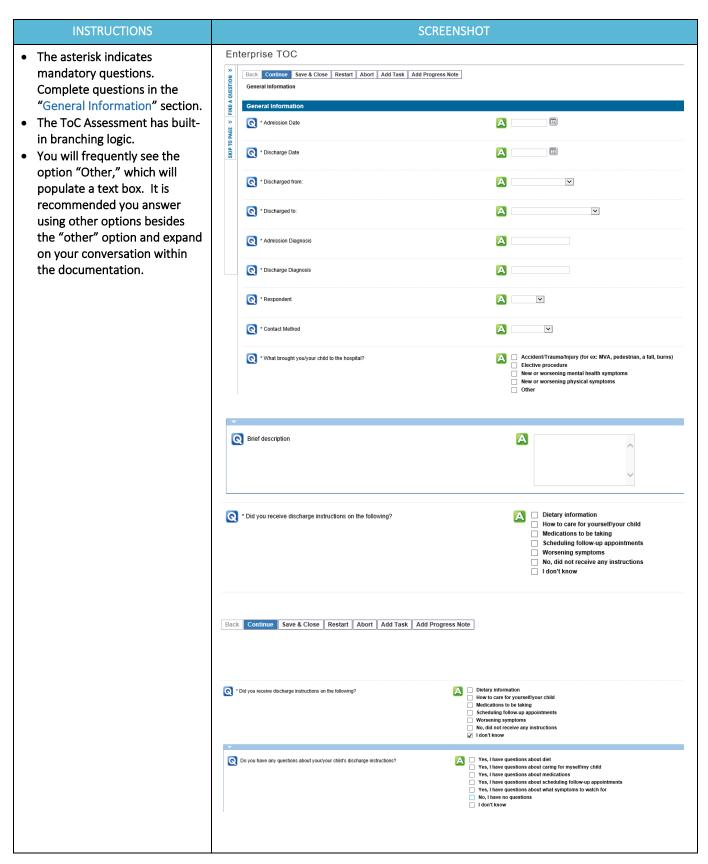
Molina will share hospital census data with ECM Providers electronically via sFTP. ECM Providers may also be able to learn about hospital admissions before Molina; therefore, ECM Providers must use all tools at their disposal to identify and interact with recently admitted/discharged members. ECM Providers must not rely solely on the census from Molina. ECM Providers must use hospital census data to identify ECM members who have been hospitalized and then complete the following activities:

- Follow up with the member via telephone within <u>two business days</u> of discharge (or agreed upon date if
 contact is made with the member before discharge) to ensure any follow-up care needs are met, including
 assisting with scheduling needed follow-up appointments with PCP/Specialist. Outreach should include
 interventions to ensure follow-up needs are met.
- A face-to-face visit should occur within <u>seven business days</u> from discharge to determine the member's post-inpatient status and any further care needs and complete the Transition of Care assessment.
- ECM LCMs are expected to collaborate, communicate, and coordinate with all involved parties.
- A new HRA should be administered to the member, and the care plan should be updated post-discharge to address hospitalization and measures to prevent readmission.
- Updated ECM ICP should be shared with the member, PCP, and any parties involved in the patient's care.
- Evidence of coordination of all services for members during and post-care transitions from lower acuity facilities/departments (emergency departments, skilled nursing facilities, residential/treatment centers, incarceration facilities, etc. For Homeless members, the ECM Providers should plan an appropriate place for the member to stay post-discharge from the hospital or SNF, including temporary or permanent housing, and explore Community Supports referrals.

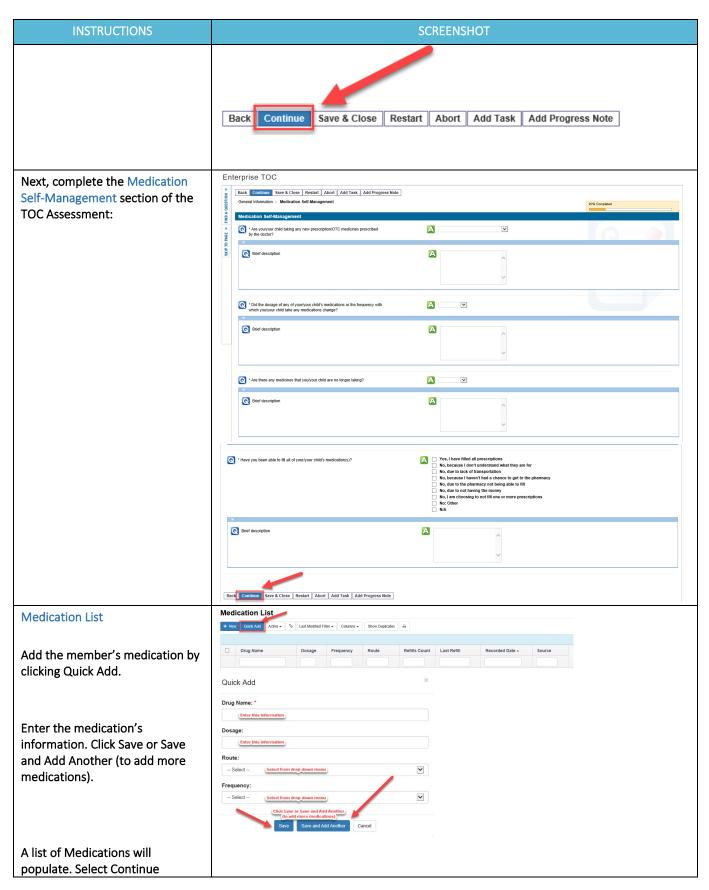
Follow the steps below to complete the Enterprise TOC assessment in CCA:



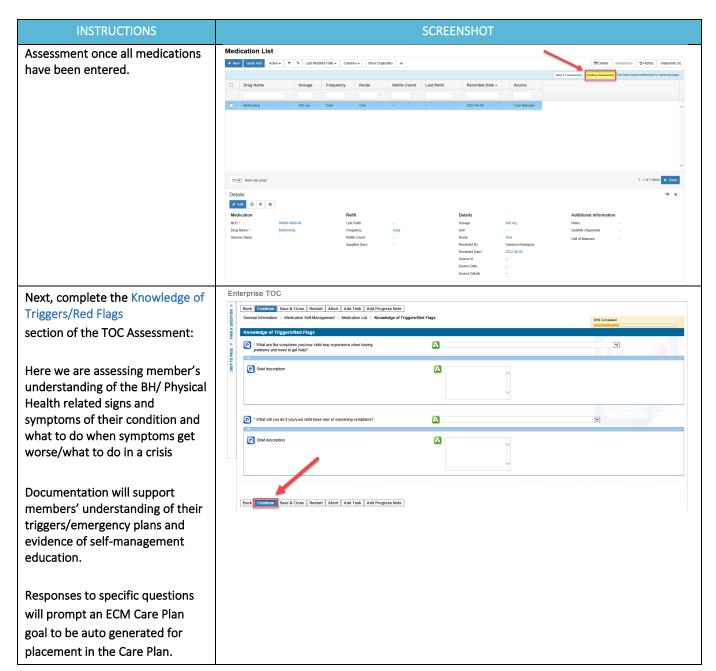




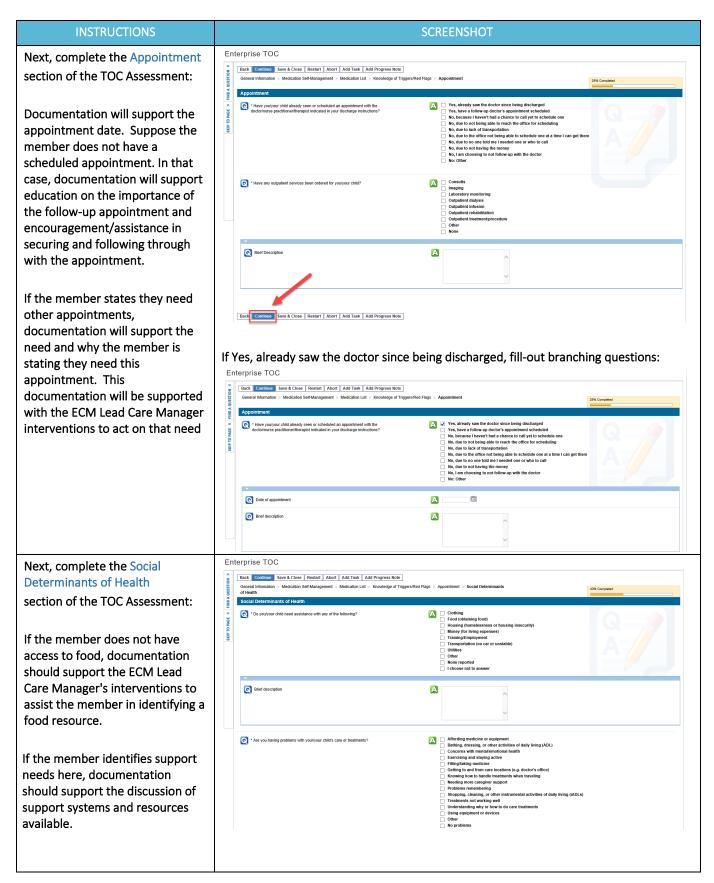




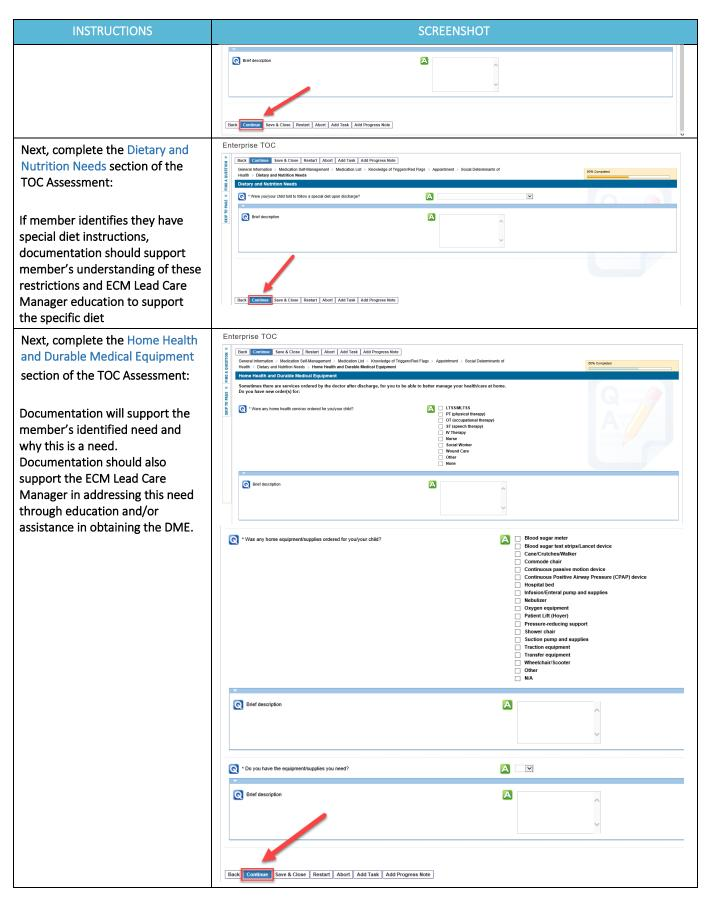




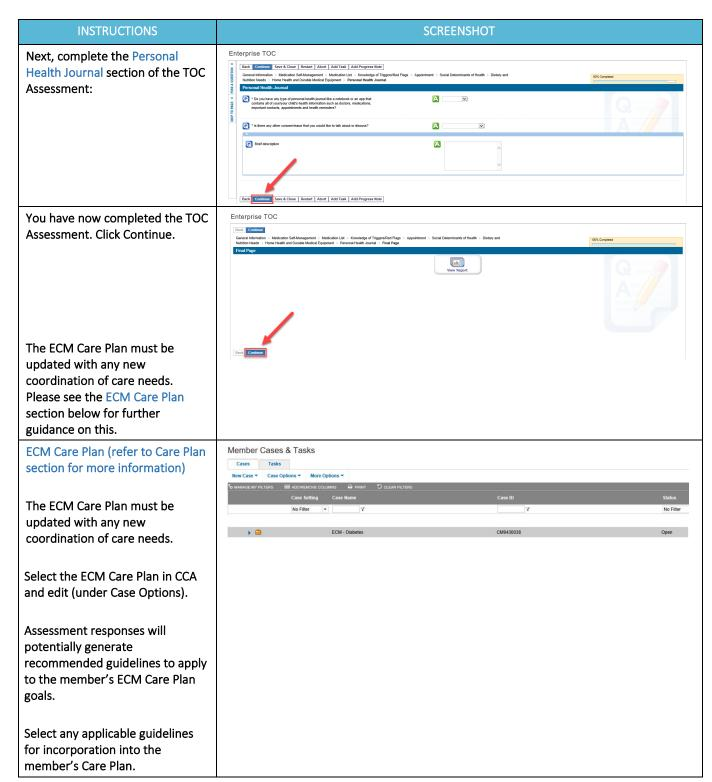














Transitions of Care - Contact Forms

All activities involving Transitions of Care are required to be documented via a Contact Form in CCA; this includes evidence of coordination of all services for members during and post-care transitions from lower acuity facilities/departments (emergency departments, skilled nursing facilities, residential/treatment centers, incarceration facilities, etc.

Below is an example of how to complete a Contact Form in CCA:

<u>Scenario #1:</u> Post-enrollment. The member was discharged from the hospital. ECM Provider completed the Transitions of Care Assessment with the member within seven business days of discharge, new HRA, and updated care plan since there was a change in condition. Checked in with member and informed member he's working on coordinating doctor appointments.

Contact Form Fields	How to Complete Contact Form Fields
Subject	ECM Program - Best ECM Provider TOC Assessment Completion 6/1/23
Member First Name	John
Member Last Name	Smith
Contact Type	General Contact
Contact Date	06/01/2023
Contact Method	Face to Face - Home
Contact Method Other	
Contact Direction	Outbound
Respondent	Member
Respondent Other	
HIPPA Identity/Authority Verification	Address
verification	DOB ECM
	Post Discharge Outreach
	Assessment
	Care Plan Development/ Revision
Purpose Of Contact	Coordination of Services
Purpose Of Contact Other	
Outcome Of Contact	Successful Contact
Outcome Of Contact Other	
Length Of Contact	60
Name of Provider	
Adult Day Healthcare	
Personal Care Assistance	
Behavioral Health	
Community Transition MFP	
HCBS Waiver	
Other Resources	
Specify Agency or Program	
Notes	On 6/1/23, I conducted an in-person visit to the member's home. Member has been feeling better since leaving the hospital; however, experiencing very little pain. I completed the Transitions of Care Assessment, a new HRA, and updated the care plan since there was a change in condition. Member consented to care plan. I will also coordinate follow-up doctor appointments on behalf of the member.



Referrals

ECM Providers are required to make referrals to appropriate services/programs depending on their assigned member needs. These referrals need to be clearly documented via the Contact Form in CCA to evidence that follow-up on referrals was made, member needs were met, and care gaps were closed. All forms are located on Molina's website: https://www.molinahealthcare.com/providers/ca/medicaid/forms/fuf.aspx

Referrals to Community Support Services

ECM Providers are expected to refer members to Community Support services as applicable. For example, suppose a member is in the "Members Experiencing Homelessness" Population of Focus. In that case, the ECM LCM needs to complete a *Community Supports Housing Services Referral* (*Reminder: contact forms need to reflect that the member was referred to CS Housing Services*). Below is a complete list of the Community Support services that Molina offers. Molina's CS Team will host a separate training to discuss these Community Support services and review their process.

Community Supports	Imperial	Los Angeles (HN)	Riverside	Sacramento	San Bernardino	San Diego
Housing Transition Navigation Services	1/1/2022	1/1/2022	1/1/2022	1/1/2022	1/1/2022	1/1/2022
Housing Deposits	7/1/2022	7/1/2022	1/1/2022	1/1/2022	1/1/2022	1/1/2022
Housing Tenancy and Sustaining Services	1/1/2022	1/1/2022	1/1/2022	1/1/2022	1/1/2022	1/1/2022
Short-Term Post-Hospitalization	1/1/2024	1/1/2023	7/1/2022	7/1/2022	7/1/2022	1/1/2023
Recuperative Care (Medical Respite)	1/1/2024	1/1/2022	1/1/2022	1/1/2022	1/1/2022	1/1/2022
Respite Services	7/1/2022	1/1/2023	7/1/2022	7/1/2022	7/1/2022	7/1/2022
Day Habilitation Programs	7/1/2022	1/1/2023	7/1/2022	7/1/2022	7/1/2022	7/1/2022
Nursing Facility Transition/Diversion to Assisted Living Facilities, such as Residential Care Facilities for the Elderly and Adult Residential Facilities	1/1/2024	1/1/2023	1/1/2023	1/1/2024	1/1/2023	1/1/2024
Community Transition Services/Nursing Facility Transition to a Home	1/1/2023	1/1/2023	1/1/2022	1/1/2023	1/1/2022	1/1/2022
Personal Care and Homemaker Services	7/1/2022	1/1/2023	1/1/2022	1/1/2022	1/1/2022	1/1/2022
Environmental Accessibility Adaptations (Home Modifications)	7/1/2023	7/1/2022	1/1/2023	7/1/2023	1/1/2023	7/1/2023



Community Supports	Imperial	Los Angeles (HN)	Riverside	Sacramento	San Bernardino	San Diego
Medically Tailored Meals/Medically-Support Food	1/1/2022	1/1/2022	1/1/2022	1/1/2022	1/1/2022	1/1/2022
Sobering Centers	1/1/2024	1/1/2022	1/1/2022	1/1/2022	1/1/2023	1/1/2022
Asthma Remediation	1/1/2022	1/1/2022	1/1/2022	1/1/2022	1/1/2022	1/1/2022

The CS Referral Forms are located on Molina's website: https://www.molinahealthcare.com/providers/ca/medicaid/forms/fuf.aspx

Referral Forms

- CS Short-Term Post-Hospitalization Housing Referral Form
- CS Respite Services Home Referral Form
- CS Day Habilitation Programs Referral Form
- CS Recuperative Care Referral Form
- CS Personal Care and Homemaker Services Referral Form
- CS Medically Tailored Meals Referral Form
- CS Housing Transition Navigation Referral Form
- CS Housing Tenancy and Sustaining Referral Form
- CS Housing Deposits Referral Form
- CS Community Transition Services Referral Form
- CS Asthma Remediation Referral Form

Pregnancy Referral Form

Complex Case Management - External CM Referral Form

Case Management Referral Form

Behavioral Health Coordination of Care Form

Enhanced Care Management Member Referral Form

CS EAA Home Modifications Referral Form

CS Transition to ALF or RCFE Referral Form



Community-Based Adult Services (CBAS) and In-Home Support Services (IHSS)

Review the grids below for more information on Community Based Adult Services (CBAS) and In-Home Support Services (IHSS) and how to refer members:

Community-Based Adult Services (CBAS) and In-Home Support Services (IHSS) – Inland Empire (Riverside and San Bernardino County)

	Community-Based Adult Services (CBAS)	In-Home Support Services (IHSS)
Description of Program	A licensed community-based day health program that provides services to older adults and adults with chronic medical, cognitive, or mental health conditions and/or disabilities at risk of needing institutional care. The goal is to keep vulnerable community members at home instead of in a skilled nursing facility. It also provides a respite solution for caregivers.	Helps pay for in-home services such as personal care and homemaking. The goal is to help members remain safely in their homes, which is considered an alternative to out-of-home care. The IHSS recipient is the employer of his/her caregiver and is responsible for hiring and supervising.
Age Restrictions	18 years and older	65 years or older OR disabled OR blind
Included Services	Services at a CBAS center can include: • Professional nursing services • Social services or personal care services • Therapeutic activities • One meal per day Additional Services specified in the member's Individual Care Plan (ICP): • Physical therapy • Occupational therapy • Speech therapy • Mental health services • Registered dietician services • Transportation to and from the CBAS center to your home	 IHSS services can include: Housecleaning Meal preparation Laundry Grocery shopping Personal care services (such as bowel and bladder care, bathing, and grooming) Protective Supervision Escorts to and from medical appointments (wait time is not authorized) Paramedical Services under the direction of a licensed medical professional (such as wound care, catheter care, and tube feedings)
Who is Eligible?	To be eligible, the member must meet one of the following diagnostic categories: • Meets Nursing Facility Level of Care • Chronic acquired or traumatic brain injury and/or chronic mental illness • Alzheimer's disease or other dementia (stage 5, 6, or 7) • Mild cognitive impairment, including moderate Alzheimer's (stage 4 dementia) • Developmental disability (meet Regional Center criteria) • Has one or more chronic or post-acute medical, cognitive, or mental health conditions and a physician, nurse practitioner, or other health care provider, within his/her scope of practice, has requested CBAS services	To be eligible, the member must: • Be 65 years of age OR disabled OR blind • Also, be a California resident • Have a Medi-Cal eligibility determination • Live at home (acute care hospital, long-term care facilities, and licensed community care facilities are not considered "own home") • Be unable to live at home safely without help Submit a completed Health Care Certification Form where a licensed health care professional certifies that the member is unable to perform ADL tasks independently and, without IHSS, would be at risk of placement in out-of-home care.



	Community-Based Adult Services (CBAS)	In-Home Support Services (IHSS)
	Needs supervision or assistance with two or more of the following activities of daily living: bathing, dressing, feeding, toileting, ambulation, transferring, OR one ADL/IADL listed above, along with money management, accessing resources, meal preparation or transportation Currently an MSSP client, regional center client, eligible for specialty Mental Health Services, or receiving 195 or more IHSS hours	
Process	An outside organization (Partners in Care) conducts an eligibility assessment using the CBAS Eligibility Determination Tool (CEDT).	A county social worker conducts an in-home assessment to determine eligibility and need for IHSS. Based on the need for assistance with ADLs /IADLs, the social worker will assess the types of services needed and the number of hours the county will authorize for each of these services.
	If the member qualifies, they choose the center they wish to attend and schedule an assessment at the center. The interdisciplinary team collaborates and develops an Individualized Plan of Care (IPC).	If the member does not have a friend or family member available to hire as a caregiver, they can contact the Public Authority office for assistance. The Public Authority maintains a Registry of prescreened caregivers.
Referral Process	Standard referral:	Standard referral:
	The CBAS referral form (along with H&P) is submitted to UM by the CBAS center.	San Bernardino: Submit the county IHSS Referral form to Molina through the Molina CA LTSS mailbox at CALTSS@molinahealthcare.com.
Referral Process (cont.)	Submit an email to <u>CALTSS@molinahealthcare.com</u> mailbox for assistance with the process.	Riverside: Contact the Department of Public Social Services (DPSS) to initiate an IHSS referral: Web Referral: https://riversideihss.org/Home/IHSSApply
		After a referral is made, download the referral and email it to the LTSS mailbox at CALTSS@molinahealthcare.com, for tracking purposes. Redeterminations: Members may be eligible for a redetermination of hours if the member has experienced a significate change in functional ability.
		Submit an email to Molina through the Molina CA LTSS mailbox at <u>CALTSS@molinahealthcare.com</u> .
		Flag referral as redetermination and provide justification.
		Public Authority: Submit an email to Molina



	Community-Based Adult Services (CBAS)	In-Home Support Services (IHSS)
		through the Molina CA LTSS mailbox at CALTSS@molinahealthcare.com.
Document Referral –	Contact Form in CCA:	Contact Form in CCA:
Contact Form	When a referral for CBAS is made, please complete a Contact Form.	When a referral for IHSS is made, please complete a Contact Form.
	Complete the "Adult Day Healthcare" category referring to CBAS and elect one (1) from the following options: - Existing Service	Complete the "Personal Care Assistance" category referring to IHSS and elect one (1) from the following options:
	 Offered but Declined by Member/Family Referral Made 	Existing ServiceOffered but Declined by Member/FamilyReferral made
	Only fill out when the member is initially assessed and/or when referred to a resource.	Only fill out when the member is initially assessed and/or when referred to a resource.
Contact Information	Link to State-Approved CBAS Providers (sort by county):	Riverside County IHSS: (888) 960-4477 Public Authority: (888) 960-4477
	https://www.aging.ca.gov/Providers_and_Partners/Community-Based_Adult_Services/CBAS_Providers/	San Bernardino County IHSS: (877) 800-4544 Public Authority: (866) 985-6322

Community-Based Adult Services (CBAS) and In-Home Support Services (IHSS) – Los Angeles County

	Community-Based Adult Services (CBAS)	In-Home Support Services (IHSS)
Description of Program	A licensed community-based day health program that provides services to older adults and adults with chronic medical, cognitive, or mental health conditions and/or disabilities at risk of needing institutional care. The goal is to keep vulnerable community members at home instead of in a skilled nursing facility. It also provides a respite solution for caregivers.	Helps pay for in-home services such as personal care and homemaking. The goal is to help members remain safely in their homes, which is considered an alternative to out-of-home care. The IHSS recipient is the employer of his/her caregiver and is responsible for hiring and supervising.



	Community-Based Adult Services (CBAS)	In-Home Support Services (IHSS)
Age Restrictions	18 years and older	65 years or older OR disabled OR blind
Included Services	Services at a CBAS center can include: Professional nursing services Social services or personal care services Therapeutic activities One meal per day Additional Services specified in the Member's Individual Care Plan (ICP): Physical therapy Occupational therapy Speech therapy Mental health services Registered dietician services Transportation to and from the CBAS center to your home	 IHSS services can include: Housecleaning Meal preparation Laundry Grocery shopping Personal care services (such as bowel and bladder care, bathing, and grooming) Protective Supervision Escorts to and from medical appointments (wait time is not authorized) Paramedical Services under the direction of a licensed medical professional (such as wound care, catheter care, and tube feedings)
Who is Eligible?	To be eligible, the member must meet one of the following diagnostic categories: • Meets Nursing Facility Level of Care • Chronic acquired or traumatic brain injury and/or chronic mental illness • Alzheimer's disease or other dementia (stage 5, 6, or 7) • Mild cognitive impairment, including moderate Alzheimer's (stage 4 dementia) • Developmental disability (meet Regional Center criteria) • Has one or more chronic or post-acute medical, cognitive, or mental health conditions and a physician, nurse practitioner, or other health care provider, within his/her scope of practice, has requested CBAS services • Needs supervision or assistance with two or more of the following activities of daily living: bathing, dressing, feeding, toileting, ambulation, transferring, OR one ADL/IADL listed above, along with money management, accessing resources, meal preparation or transportation • Currently an MSSP client, regional center client, eligible for specialty Mental Health Services, or receiving 195 or more IHSS hours	 To be eligible, the member must: Be 65 years of age OR disabled OR blind Also, be a California resident Have a Medi-Cal eligibility determination Live at home (acute care hospital, long-term care facilities, and licensed community care facilities are not considered "own home") Be unable to live at home safely without help. Submit a completed Health Care Certification Form where a licensed health care professional certifies that the member is unable to perform ADL tasks independently and, without IHSS, would be at risk of placement in out-of-home care.
Process	An outside organization (Partners in Care) conducts an eligibility assessment using the CBAS Eligibility Determination Tool (CEDT). If the member qualifies, they choose the center they wish to attend and schedule an assessment	A county social worker conducts an in-home assessment to determine eligibility and need for IHSS. Based on the need for assistance with ADLs/IADLs, the social worker will assess the types of services needed and the number of hours the county will authorize for each of these services.



	Community-Based Adult Services (CBAS)	In-Home Support Services (IHSS)
	at the center. The interdisciplinary team collaborates and develops an Individualized Plan of Care (IPC).	If the member does not have a friend or family member available to hire as a caregiver, they can contact the Public Authority office for assistance. The Public Authority maintains a Registry of prescreened caregivers.
Referral Process	Standard referral:	Standard referral:
	The CBAS referral form (along with H&P) is submitted to UM by the CBAS center. Submit an email to	Submit Los Angeles County IHSS Referral Form to Molina through the Molina CA LTSS mailbox at: CALTSS@molinahealthcare.com.
	CALTSS@molinahealthcare.com mailbox for assistance with the process.	Redeterminations: Members may be eligible for a redetermination of hours if the member has experienced a significate change in functional ability.
		Assist the member in contacting IHSS Helpline:
		(888) 822-9622
Referral Process cont.		Public Authority- Assist member in contacting Personal Assistance Service Council (PASC): (877) 565-4477
Document	Contact Form in CCA:	Contact Form in CCA:
Referral – Contact Form	When a referral for CBAS is made, please complete a Contact Form.	When a referral for IHSS is made, please complete a Contact Form.
	Complete the "Adult Day Healthcare" category referring to CBAS and elect one (1) from the following options: - Existing Service	Complete the "Personal Care Assistance" category referring to IHSS and elect one (1) from the following options:
	 Offered but Declined by Member/Family Referral Made 	Existing ServiceOffered but Declined by Member/FamilyReferral made
	Only fill out when the member is initially assessed and/or when referred to a resource.	Only fill out when the member is initially assessed and/or when referred to a resource.



	Community-Based Adult Services (CBAS)	In-Home Support Services (IHSS)
Contact Information	Link to State-Approved CBAS Providers (sort by county): https://www.aging.ca.gov/Providers and Partne rs/Community-Based Adult Services/CBAS Providers/	 IHSS: (888) 944-4477 IHSS Helpline: (888) 822-9622 Public Authority: (877) 565-4477

Community-Based Adult Services (CBAS) and In-Home Support Services (IHSS) – Sacramento County

	Community-Based Adult Services (CBAS)	In-Home Support Services (IHSS)
Description of Program	A licensed community-based day health program that provides services to older adults and adults with chronic medical, cognitive, or mental health conditions and/or disabilities at risk of needing institutional care. The goal is to keep vulnerable community members at home instead of in a skilled nursing facility. It also provides a respite solution for caregivers.	Helps pay for in-home services such as personal care and homemaking. The goal is to help members remain safely in their homes, which is considered an alternative to out-of-home care. The IHSS recipient is the employer of his/her caregiver and is responsible for hiring and supervising.
Age Restrictions	18 years and older	65 years or older OR disabled OR blind
Included Services	Services at a CBAS center can include: • Professional nursing services • Social services or personal care services • Therapeutic activities • One meal per day Additional Services specified in the Member's Individual Care Plan (ICP): • Physical therapy • Occupational therapy • Speech therapy • Mental health services • Registered dietician services • Transportation to and from the CBAS center to your home	 IHSS services can include: Housecleaning Meal preparation Laundry Grocery shopping Personal care services (such as bowel and bladder care, bathing, and grooming) Protective Supervision Escorts to and from medical appointments (wait time is not authorized) Paramedical Services under the direction of a licensed medical professional (such as wound care, catheter care, and tube feedings)
Who is Eligible?	To be eligible, the member must meet one of the following diagnostic categories: • Meets Nursing Facility Level of Care • Chronic acquired or traumatic brain injury and/or chronic mental illness • Alzheimer's disease or other dementia (stage 5, 6, or 7)	To be eligible, the member must: • Be 65 years of age OR disabled OR blind • Also, be a California resident • Have a Medi-Cal eligibility determination



	Community-Based Adult Services (CBAS)	In-Home Support Services (IHSS)
	 Mild cognitive impairment, including moderate Alzheimer's (stage 4 dementia) Developmental disability (meet Regional Center criteria) Has one or more chronic or post-acute medical, cognitive, or mental health conditions and a physician, nurse practitioner, or other health care provider, within his/her scope of practice, has requested CBAS services Needs supervision or assistance with two or more of the following activities of daily living: bathing, dressing, feeding, toileting, ambulation, transferring, OR one ADL/IADL listed above, along with money management, accessing resources, meal preparation or transportation Currently an MSSP client, regional center client, eligible for specialty Mental Health Services, or receiving 195 or more IHSS hours 	 Live at home (acute care hospital, long-term care facilities, and licensed community care facilities are not considered "own home") Be unable to live at home safely without help Submit a completed Health Care Certification Form where a licensed health care professional certifies that the member is unable to perform ADL tasks independently and, without IHSS, would be at risk of placement in out-of-home care.
Process	An outside organization (Partners in Care) conducts an eligibility assessment using the CBAS Eligibility Determination Tool (CEDT). If the member qualifies, they choose the center they wish to attend and schedule an assessment at the center. The interdisciplinary team	A county social worker conducts an in-home assessment to determine eligibility and need for IHSS. Based on the need for assistance with ADLs/IADLs, the social worker will assess the types of services needed and the number of hours the county will authorize for each of these services. If the member does not have a friend or family
	collaborates and develops an Individualized Plan of Care (IPC).	member available to hire as a caregiver, they can contact the Public Authority office for assistance. The Public Authority maintains a Registry of prescreened caregivers.
Referral Process	Standard referral:	Standard referral:
	The CBAS referral form (along with H&P) is submitted to UM by the CBAS center. Submit an email to CALTSS@molinahealthcare.com mailbox for assistance with the process.	Contact Sacramento County In-Home Support Services directly: Phone: (916) 874-9471 Redeterminations: Members may be eligible for a redetermination of hours if the member has experienced a significate change in functional ability.
		Assist member to contact Sacramento County IHSS: (916) 874-9471
		Public Authority- Assist member to contact



	Community-Based Adult Services (CBAS)	In-Home Support Services (IHSS)
		Sacramento County IHSS Public Authority: (916) 874-2888
Document	Contact Form in CCA:	Contact Form in CCA:
Referral – Contact Form	When a referral for CBAS is made, please complete a Contact Form.	When a referral for IHSS is made, please complete a Contact Form.
	Complete the "Adult Day Healthcare" category referring to CBAS and elect one (1) from the following options: - Existing Service - Offered but Declined by Member/Family - Referral Made	Complete the "Personal Care Assistance" category referring to IHSS and elect one (1) from the following options: - Existing Service - Offered but Declined by Member/Family - Referral made
	Only fill out when the member is initially assessed and/or when referred to a resource.	Only fill out when the member is initially assessed and/or when referred to a resource.
Contact Information	Link to State-Approved CBAS Providers (sort by county): https://www.aging.ca.gov/Providers and Partne rs/Community- Based_Adult_Services/CBAS_Providers/	Sacramento County IHSS: (916) 874-9471 Public Authority: (916) 874-2888

Community-Based Adult Services (CBAS) and In-Home Support Services (IHSS) – San Diego County

	Community-Based Adult Services (CBAS)	In-Home Support Services (IHSS)
Description of Program	A licensed community-based day health program that provides services to older adults and adults with chronic medical, cognitive, or mental health conditions and/or disabilities at risk of needing institutional care. The goal is to keep vulnerable community members at home instead of in a skilled nursing facility. Also provides a respite solution for caregivers.	Helps pay for in-home services such as personal care and homemaking. The goal is to help members remain safely in their homes, which is considered an alternative to out-of-home care. The IHSS recipient is the employer of his/her caregiver and is responsible for hiring and supervising.
Age Restrictions	18 years and older	65 years or older OR disabled OR blind
Included Services	Services at a CBAS center can include: • Professional nursing services • Social services or personal care services	IHSS services can include: • Housecleaning



	Community-Based Adult Services (CBAS)	In-Home Support Services (IHSS)
Who is Eligible?	 Therapeutic activities One meal per day Additional Services specified in the Member's Individual Care Plan (ICP): Physical therapy Occupational therapy Speech therapy Mental health services Registered dietician services Transportation to and from the CBAS center to your home To be eligible, the member must meet one of the following diagnostic categories: Meets Nursing Facility Level of Care Chronic acquired or traumatic brain injury and/or chronic mental illness Alzheimer's disease or other dementia (stage 5, 6, or 7) Mild cognitive impairment, including moderate Alzheimer's (stage 4 dementia) Developmental disability (meet Regional Center criteria) Has one or more chronic or post-acute medical, cognitive, or mental health conditions and a physician, nurse practitioner, or other health care provider, within his/her scope of practice, has requested CBAS services Needs supervision or assistance with two or more of the following activities of daily living: bathing, dressing, feeding, toileting, ambulation, transferring, OR one ADL/IADL listed above, along with money management, accessing resources, meal preparation or transportation Currently an MSSP client, regional center client, eligible for specialty Mental Health Services, or 	 Meal preparation Laundry Grocery shopping Personal care services (such as bowel and bladder care, bathing, and grooming) Protective Supervision Escorts to and from medical appointments (wait time is not authorized) Paramedical Services under the direction of a licensed medical professional (such as wound care, catheter care, and tube feedings) To be eligible, the member must: Be 65 years of age OR disabled OR blind Also, be a California resident Have a Medi-Cal eligibility determination Live at home (acute care hospital, long-term care facilities, and licensed community care facilities are not considered "own home") Be unable to live at home safely without help. Submit a completed Health Care Certification Form where a licensed health care professional certifies that the member is unable to perform ADL tasks independently and, without IHSS, would be at risk of placement in out-of-home care.
Process	receiving 195 or more IHSS hours An outside organization (Partners in Care) conducts an eligibility assessment using the CBAS Eligibility Determination Tool (CEDT). If the member qualifies, they choose the center they wish to attend and schedule an assessment at the center. The interdisciplinary team collaborates and develops an Individualized Plan of Care (IPC).	A county social worker conducts an in-home assessment to determine eligibility and need for IHSS. Based on the need for assistance with ADLs / IADLs, the social worker will assess the types of services needed and the number of hours the county will authorize for each of these services. If the member does not have a friend or family member available to hire as a caregiver, they can contact the Public Authority office for assistance. The Public Authority maintains a Registry of prescreened caregivers.



2 (12		
Referral Process	Standard referral:	Standard referral:
	The CBAS referral form (along with H&P) is submitted to UM by the CBAS center.	Contact Aging and Independence Services (AIS) to initiate an IHSS referral:
	Submit an email to	Phone: (800) 339-4661
	<u>CALTSS@molinahealthcare.com</u> mailbox for assistance with the process.	Web Referral: Register and complete referrals https://www.aiswebreferral.org/Account/Login.a spx?ReturnUrl=%2f
		Redeterminations: Members may be eligible for a redetermination of hours if the member has experienced a significate change in functional ability.
		Assist member in contacting AIS:
		(800) 339-4661
		Public Authority- Assist member in contacting San Diego IHSS Public Authority: (866) 351-7722
Document	Contact Form in CCA:	Contact Form in CCA:
Referral – Contact Form	When a referral for CBAS is made, please complete a Contact Form.	When a referral for IHSS is made, please complete a Contact Form.
	Complete the "Adult Day Healthcare" category referring to CBAS and elect one (1) from the following options: - Existing Service - Offered but Declined by Member/Family - Referral Made	Complete the "Personal Care Assistance" category referring to IHSS and elect one (1) from the following options: - Existing Service - Offered but Declined by Member/Family - Referral made
	Only fill out when the member is initially assessed and/or when referred to a resource.	Only fill out when the member is initially assessed and/or when referred to a resource.
Contact Information	Link to State-Approved CBAS Providers (sort by county):	San Diego County • IHSS: (800) 339-4661
	https://www.aging.ca.gov/Providers and Partner s/Community- Based Adult Services/CBAS Providers/	• Public Authority: (866) 351-7722



Disenrolling Members from ECM

If a member needs to be disenrolled from ECM, the ECM LCM must complete the Disenrollment Form in CCA. Please note that a Disenrollment Form does not need to be completed for members not enrolled in the program.

Below is the complete list of disenrollment reasons:

- 1. All care goals are met= Member's conditions are well-managed, and goals have been met. No additional problems have been identified; therefore, ECM services are no longer needed, and the member is ready to graduate from the program.
- 2. **Member is ready to transition to a lower level of care**= Member is ready to be downgraded to a lower level of care management. Complete a direct referral to Molina's CM prior to disensolling member from ECM.
- 3. **Member no longer wishes to receive ECM or is unwilling to engage**= Member does not want to be in the program currently or is unwilling to engage. This can include instances when a member's behavior or environment is unsafe for the ECM Provider.
- 4. **ECM provider has been unable to connect with the member after multiple attempts**= Member is unable to be contacted. Also, if you are made aware that a member will be out of the state/country for longer than 30 days, the member needs to be disenrolled from ECM immediately (do not delay disenrolling the member). However, if you are informed that the member is out of the state/country and don't know the member's return date, wait 30 days from the date of identification, and if the member continues to be out of the state/country past the 30 days, proceed with disenrolling the member.
- 5. **Incarcerated=** Member has been incarcerated.
- 6. **Member is enrolled in a duplicative program**= Some ECM-eligible members may be receiving services from another DHCS-approved program. In some cases, the member may choose to enroll in the ECM, and in some cases, they cannot enroll at all. For a complete list of Duplicative Programs, see the latest ECM Policy Guide. Please note that Molina does not consider MedZed HC 2.0, My Palliative Care, & Major Organ Transplant duplicative programs; ECM members can be enrolled in these programs if services are not duplicative.
- 7. **Not enrolled with Molina Medi-Cal program**= The member is no longer eligible for Medi-Cal benefits through Molina Healthcare.
- 8. **Switched Health Plans=** member switched health plans.
- 9. **Member moved out of the county=** member no longer resides in the county.
- 10. **Member moved out of the country=** member no longer resides in the country.
- 11. Unsafe behavior or environment= no longer a safe environment for the ECM LCM.
- 12. **Member passed away**= The member has expired.

Members' disenrollment can be voluntary or involuntary. If disenrolling the member involuntarily, attempts must be made to notify the member, documented via a contact form in CCA, and all required correspondence mailed prior to disenrolling the member. If the ECM LCM is unable to mail the Post Opt-In UTC Letter or Post Opt-In Decline Letter to a member due to no address on record or wrong address, the ECM LCM will indicate this in the "ECM Disenrollment Reason Additional Information" box under the Disenrollment Form. If a member no longer wishes to be in the ECM Program, the ECM LCM must use the date of discussion as the date of disenrollment in the Disenrollment Form. The ECM LCM must follow the outreach attempts and guidelines outlined in the *Contact Forms & Attempts* section above.

The ECM LCM must close the care plan, milestones, and pending tasks before completing the Disenrollment Form. In addition, the ECM LCM must remove themselves from the Assignments section in CCA and the Address Book before submitting the Disenrollment Form.

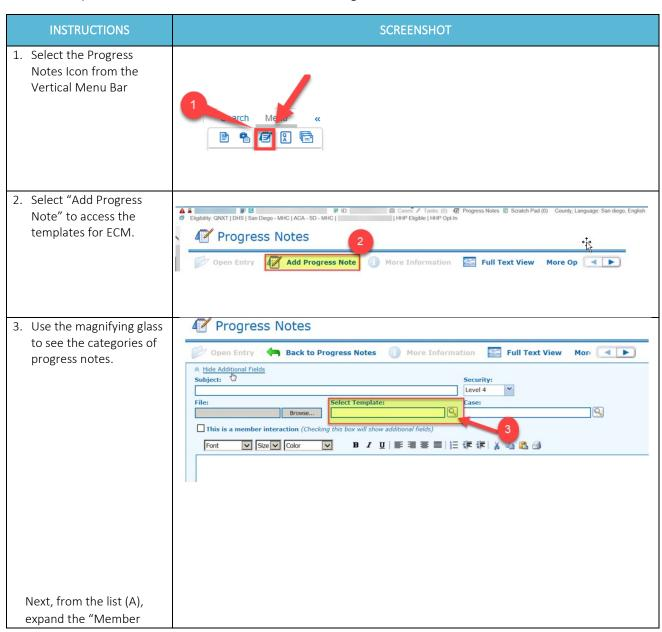
We defer to our ECM Providers to apply their own judgment to determine if a member should continue with ECM, must be downgraded to a lower level of care (Molina CM), or graduated completely from the ECM program. Our ECM providers can determine this through monitoring the member's care plan goals and the completion of the HRA reassessments they



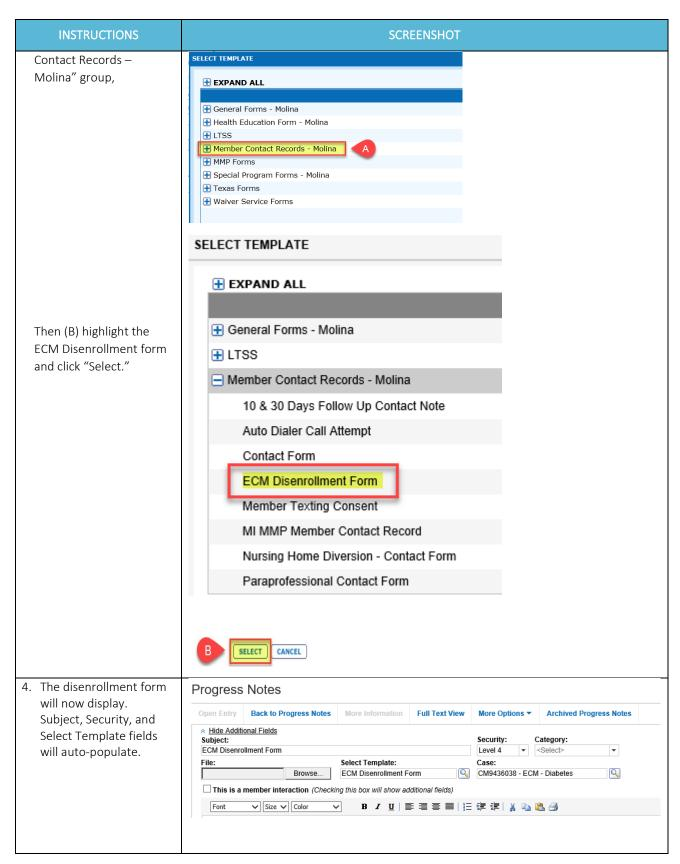
are required to complete with the member every six months (or sooner if there's a change in condition, i.e., hospitalization) if the same concerns exist, or if new ones have come up which still require the member to be managed through ECM. We want our ECM Providers also to consider the following when deciding this:

- Has the member's ED/ inpatient utilization gone down?
- Is the member self-managing, getting to appointments on their own? Taking their meds? Plugged in with PCP and specialists?
- Does the member have stable housing?

Follow the steps below to disenroll a member from our ECM Program:









INSTRUCTIONS			SCREENSHOT		
	Enhanced Care	Management (F)	CM) Disenrollment F	orm	
	Member Name	nanagement (Et	· ·	*	
	Member Date of Birth		m *		
	Medicaid ID		*		
	Date of Disenrollment		<u> </u>		
	ECM Disenrollment Reason	Member no longer ECM provider has Incarcerated Member is enrolle	o transition to a lower level of o wishes to receive ECM been unable to connect with the d in a duplicative program Molina Medi-Cal program ans county country		tiple attempts
(A) In the Enhanced Care Management (ECM) Disenrollment Form, use the calendar picker	obtain details of disenrolln (All members must be verb submitting Disenrollment f	nent information, indic pally informed wheneve form).	ed on conversation with ECM te the date that the member r possible of the discharge re-	was notified. ason prior to	senrollment form
to select the disenrollment date for the member. Ensure that the member reflects as an "ECM Opt-in" member per the CCA banner. Do not complete the form if there is no indication of opt-in.					
Choose the ECM Disenrollment Reason: All care goals are met= Member's conditions are well-managed, and goals have been met. No additional problems have been identified; therefore, ECM services are no longer needed, and member is ready to graduate from the program.					
Member is ready to transition to a lower level	l				



INSTRUCTIONS SCREENSHOT of care= Member is ready Enhanced Care Management (ECM) Disenrollment Form to be downgraded to a Member Name lower level of care Member Date of Birth 31 management, like CCM. Medicaid ID Complete a direct referral Date of Disenrollment 1/4/2022 to Molina's CM prior to disenrolling the member O All care goals are met O Member is ready to transition to a lower level of care from ECM. Member no longer wishes to receive ECM Member no longer wishes O ECM provider has been unable to connect with the member after multiple attempts to receive ECM or is O Incarcerated unwilling to engage= O Member is enrolled in a duplicative program **ECM Disenrollment** Member does not want to Reason O Not enrolled with Molina Medi-Cal program be in the program or is O Switched health plans unwilling to engage. This O Moved out of the county can include instances when O Moved out of the country a member's behavior or O Unsafe behavior or environment O Member passed away environment is unsafe for the ECM Provider. If the ECM Disenrollment В The member is not interested in the program at member no longer wants to Reason Additional Information this time and refuses further contact. be in the program, the ECM Disenrollment reasons are to be documented based on conversation with ECM provider to LCM is required to mail the obtain details of disenrollment information, indicate the date that the member was notified. (All Post Opt-In Decline Letter members must be verbally informed whenever possible of the discharge reason prior to to the member. This can be submitting Disenrollment form). mailed on the day the member is disenrolled. ECM provider has been unable to connect with the member after multiple **attempts**= Member is unable to be contacted. Also, if you are made aware that a member will be out of the country for longer than 30 days, the member needs to be disenrolled from ECM immediately (do not delay disenrolling the member). However, if you are informed that the member is out of the country and doesn't know the member's return date, wait 30 days from the date of identification. If the member continues to be out of the country past 30 days, proceed with



INSTRUCTIONS	SCREENSHOT
disenrolling the member. <u>If</u>	
the member cannot be	
contacted, the ECM LCM	
must mail the ECM Post	
Opt-In UTC Letter at least a	
week before planning to	
disenroll the member to	
give the member time to	
receive the letter and call	
back.	
Incarcerated= Member has	
been incarcerated. Member	
is unable to receive services	
while incarcerated.	
Member is enrolled in a	
duplicative program= Some	
ECM eligible members may	
be receiving services from	
another DHCS-approved	
program. In some cases,	
the member may choose to	
enroll in the ECM, and in	
some cases, they cannot	
enroll at all. For a complete	
list of Duplicative Programs,	
see the latest ECM Policy	
Guide. Please note that	
Molina does not consider	
MedZed HC 2.0, My	
Palliative Care, & Major	
Organ Transplant	
duplicative programs; ECM	
members can be enrolled in	
these programs if services	
are not duplicative.	
Not enrolled with Molina	
Medi-Cal program= The	
member is no longer	
eligible for Medi-Cal	
benefits through Molina	
Healthcare. Most times, the	
member leaves our plan	
and becomes restricted in	



INSTRUCTIONS	SCREENSHOT
CCA, if this happens, the ECM LCM is no longer able to submit the Disenrollment Form.	
Switched Health Plans=If the member switches health plans and is no longer eligible to receive services for ECM, they will need to be disenrolled. In some instances, the member will become restricted in CCA, and the ECM LCM will not be able to complete a disenrollment form.	
Member moved out of the county= The member no longer resides in the county. If they live in a county not serviced by any ECM Provider, they need to be disenrolled.	
Member moved out of the country= If member no longer resides in the country, they will need to be disenrolled from ECM, as they no longer qualify.	
Unsafe behavior or environment= If it is no longer a safe environment for the ECM LCM, a disenrollment form will need to be completed.	
Member passed away= The member has expired.	
(B) Using the free text field, input additional information based on the reason for the member's disenrollment. For example, if the ECM LCM is unable to mail the Post Opt-In UTC Letter or	



INSTRUCTIONS	SCREENSHOT
Post Opt-In Decline Letter to a member due to no address on record, the ECM LCM will indicate this in the "ECM Disenrollment Reason Additional Information" box.	
5. After the form is completed, click save. The screen will then populate with all the member's progress notes, and the Disenrollment Form will be the most recent note.	Disenrollment reasons are to be documented based on conversation with ECM provider to obtain details of disenrollment information, indicate the date that the member was notified. (All members must be verbally informed whenever possible of the discharge reason prior to submitting Disenrollment form).
The disenrollment form will automatically route to the Molina ECM Team for processing.	Save Spell Check Clear Content Cancel

ECM Checklists

Below are checklists that we put together to give our ECM Providers an idea of the MIF Process, Referral Process, Enrollment Process, Grievance Process, and Disenrollment Process. Please note these checklists do not encompass every single scenario possible and/or additional steps needed. Refer to our training materials for more information:

	MIF Process Checklist
Initi	ial MIF Process ECM Provider will provide MIF parameters to Molina ECM Team, as well as any MIF parameter changes Molina's ECM Team will send a secure email to the ECM Provider with their monthly MIF.
	A Provider reviews MIF and informs Molina's ECM Team: If there are any discrepancies with the MIF If they are unable to take on any members and need Molina's ECM Team to reassign the members to another ECM Provider
	Outreach Process ECM LCM will outreach the members in their MIF within five business days from the date of receipt of the MIF ECM LCM checks Availity before outreaching members from their MIF to ensure their members are still eligible with our Plan
	ECM LCM documents that Availity was checked by entering a Contact Form in CCA. <i>Purpose of Contact: ECM Welcome.</i>



	MIF Process Checklist
	If 1^{st} outreach was successful and the member was enrolled into ECM, refer to the next steps in the "Enrollment Process Checklist." A contact form should also be entered in CCA, evidencing completion of the Enrollment Assessment.
Me	mber is UTC & Insufficient Contact Information
	ECM LCM will complete at least four non-mail attempts and mail the ECM Generic UTC Letter (for a total of
	five attempts). The outreaches should utilize different modes of contact at different times of the day.
	If the ECM LCM has insufficient member contact information, the ECM LCM will complete a direct referral to
	Molina's Member Location Unit (MLU). The MLU will inform the ECM Provider via a CCA task within two
	business days if they find alternate contact information.
	ECM LCM documents all UTC outreaches by entering a Contact Form(s) in CCA. <i>Purpose of Contact</i>
	=ECM Welcome Contact. The Outcome of Contact = Left Message, or Disconnected, Invalid Phone #, No Answer, Requested Later Contact
П	If, after exhausting the minimum required attempts, the member continues to be UTC, ECM LCM will
ш	complete the ECM Enrollment Assessment in CCA, follow prompts in the screen, and select " No " under the
	question "Did you discuss/confirm eligibility for ECM," and indicate the member was <i>Not Enrolled (Unable to</i>
	Contact) and documented the details of the UTC attempt in the Comment's box. A contact form should also
	be entered in CCA, evidencing completion of the Enrollment Assessment.
	Suppose the ECM LCM has insufficient contact information to continue outreach efforts. In that case, the
	ECM LCM will complete the ECM Enrollment Assessment in CCA, follow the prompts on the screen, select
	"No" under the question "Did you discuss/confirm eligibility for ECM," and indicate the member was <i>Not Enrolled (Unable to Contact)</i> , enter " <i>Yes</i> " under the question "Is the member unable to contact due to
	insufficient contact information" and document the details of the UTC outcome in the Comment's box (e.g.,
	wrong phone number, address, etc.). A contact form should also be entered in CCA, evidencing completion
	of the Enrollment Assessment.
Me	mber Declines Participation in ECM
П	If the member declines participation in ECM, the ECM LCM will complete ECM Enrollment Assessment in
	CCA, follow the prompts on the screen, select "No" under the question "Did you discuss/confirm eligibility
	for ECM," and indicate the member <i>Declined</i> ECM and enter in comment's box member's reason for
	declining
	ECM LCM will document the outreach by entering a contact form in CCA. Purpose of Contact
	=ECM Welcome Contact. The Outcome of Contact = Refused to Speak or Requested No Further Contact.
	The contact form should also be evidence that the Enrollment Assessment was completed.
	mber is deceased
	If the ECM LCM is informed that the member passed away, the ECM Provider will complete the ECM
	Enrollment Assessment in CCA, follow the prompts on the screen, select "No" under the question "Did you
\Box	discuss/confirm eligibility for ECM," and indicate the member is <i>Deceased</i> .
Ш	ECM LCM will document the outreach by entering a Contact Form in CCA. <i>Purpose of Contact</i> =ECM Welcome Contact. The Outcome of Contact = Deceased. The contact form should also be evidence
	that the Enrollment Assessment was completed.
Me	mber meets some pre-identified Populations of Focus.
	If the member meets some of the pre-identified Populations of Focus, ECM Provider will complete the ECM
	Enrollment Assessment in CCA, follow the prompts in the screen, select "Yes" under the question "Did you
	discuss/ confirm eligibility for ECM," select " <i>ECM Eligible</i> " under the CM Referral Source, and indicate "Yes"
	under question (s) "Does member meet these criteria?," for the pre-identified Populations of Focus the
	member meets. For the Populations of Focus the members do not meet, indicate "No" for each "Does
	member meet these criteria?" pre-identified Population of Focus question(s) the member didn't meet.
Ш	ECM Provider will document the outreach by entering a Contact Form in CCA. <i>Purpose of Contact</i>
	=ECM Welcome Contact. The outcome of Contact = Successful Contact. The contact form should also be
	evidence that the Enrollment Assessment was completed. ECM Provider will refer to the next steps in the "Enrollment Process Checklist."
	FUNITIONAL WILLELE TO THE HEXLSTEDS III THE FUTURITIES FOR EXCUENCIAL



MIF Process Checklist			
	ECM Provider will provide a list of all the members who were identified to qualify for different Populations of Focus from the pre-identified Populations of Focus to Molina's ECM Team Inbox. Molina's ECM Team will make changes in their system to reflect members' true Population(s) of Focus.		
Ме	mber does not meet any Population of Focus.		
	If the member does not meet any of the pre-identified Populations of Focus, nor any other Population of		
	Focus, the ECM Provider will inform the member they do not qualify for the ECM Program.		
Ш	ECM Provider will complete the ECM Enrollment Assessment in CCA, follow prompts on the screen, select "Yes" under the question "Did you discuss/confirm eligibility for ECM," select "ECM Eligible" under the CM Referral Source, and indicate "No" under the question "Does member meet these criteria," for each pre-		
	identified Population of Focus the member didn't meet.		
Ш	ECM Provider will document the outreach by entering a Contact Form in CCA. <i>Purpose of Contact</i>		
	<i>=ECM Welcome Contact.</i> The Outcome of Contact = Successful Contact. The contact form should also be evidence that the Enrollment Assessment was completed.		
П	If the ECM LCM identifies that the member has care coordination needs, the ECM Provider will answer "Yes"		
	to question "Does the member have outstanding care coordination needs (and you'd like to refer them to		
	Molina's Case Management?." A Molina CM representative will connect with the member.		
Member does not meet any pre-identified Population(s) of Focus, but meets other Population(s) of Focus			
	If the ECM LCM identifies that the member <u>does not meet any</u> of the pre-identified Population(s) of Focus		
	<u>but</u> meets other Population(s) of Focus, the ECM LCM will provide a list of all the members who were		
	identified to qualify for different Populations of Focus from the pre-identified Populations of Focus to		
	Molina's ECM Team. Molina's ECM Team will make changes in their system to reflect member's true Population(s) of Focus.		
	After making changes, Molina's ECM Team will inform the ECM LCM to proceed with enrolling the member		
	by completing the Enrollment Assessment in CCA. The ECM LCM will complete the Enrollment Assessment in		
	CCA, follow the prompts on the screen, select " Yes " under the question "Did you discuss/confirm eligibility		
	for ECM," select " <i>ECM Eligible</i> " under the CM Referral Source, and will indicate "Yes" under the question "Does member meet these criteria," for each identified Population of Focus the member met.		
	ECM LCM will refer to the next steps in the "Enrollment Process Checklist."		
Me	mber meets some pre-identified Populations of Focus & meets other Population(s) of Focus.		
	If the ECM LCM identifies that the member <u>meets some</u> pre-identified Population(s) of Focus and meets		
	other Population(s) of Focus, the ECM Provider will proceed with enrolling the member by completing the		
	ECM Enrollment Assessment in CCA, following prompts on the screen, select "Yes" under the question "Did you discuss/confirm eligibility for ECM," select "ECM Eligible" under the CM Referral Source, and will		
	indicate "Yes" under question (s) "Does member meet these criteria?," for the pre-identified Populations of		
	Focus the member meets. For the Populations of Focus the members do not meet, indicate "No" for each		
	"Does member meet these criteria?" pre-identified Population of Focus question(s) the member didn't		
	meet. ECM LCM will refer to the next steps in the "Enrollment Process Checklist."		
Н	ECM LCM will provide a list of all the members who were identified to qualify for different Populations of		
	Focus from the pre-identified Populations of Focus to Molina's ECM Team Inbox. Molina's ECM Team will		
	change their system to reflect members' true Population(s) of Focus.		
Ме	Member is in a duplicative program.		
Ш	If the ECM LCM identifies the member to be in a duplicative program, the ECM LCM will inform the member		
	they do not qualify for the ECM Program. ECM LCM will complete the ECM Enrollment Assessment in CCA, follow the prompts on the screen, select		
	"Yes" under the question "Did you discuss/confirm eligibility for ECM," select " <i>ECM Eligible</i> " under the CM		
	Referral Source, and indicate "Yes" under the corresponding question the addresses the duplicative program		
	(e.g., state waiver program question, CCT question, hospice question, Molina CM question, etc.). The ECM		



LCM will also need to enter the name of the duplicative program under the "Describe the duplicative program" question. ECM LCM will document the outreach by entering a Contact Form in CCA. Purpose of Contact =ECM | Welcome Contact. The Outcome of Contact = Successful Contact. The contact form should also be evidence that the Enrollment Assessment was completed. Note: If a member is UTC or declines participation into ECM, a Disenrollment must not be completed.

	Enrollment Process Checklist Enrollment into ECM (Successful Engagement)
Pre	ECM Provider successfully outreaches their MIF member, confirms member qualifies for ECM, agrees to enroll in ECM, and provides verbal agreement for data sharing. ECM Provider enrolls the member by completing the ECM Enrollment Assessment in CCA ECM Provider assigns an ECM Lead Care Manager (LCM) to the member within five business days of enrolling a member ECM Provider and member agree on a follow-up date to complete the HRA and develop the care plan (Best Practice: Complete the HRA within three business days from enrolling a member and complete the care plan within two business days of HRA completion, but no later than 90 days from enrollment date) ECM Provider documents enrollment outreach via the Contact Form in CCA. Purpose of Contact =ECM Welcome Contact
Pre	-enrollment (Referred Members) Molina ECM Team will refer members to the ECM Provider and will request that the ECM Provider enroll the referred member via the ECM Enrollment Assessment in CCA within 24 hours. ECM Provider assigns an ECM Lead Care Manager (LCM) to the member within five business days of enrolling a member ECM Provider documents enrollment via the Contact Form in CCA. Purpose of Contact = ECM Welcome Contact ECM LCM outreaches members within five business days of enrolling the member (1st outreach)
Pos	Molina will automatically mail the ECM Notification Letter to the member's PCP after a member has been opted-in ECM Provider will review the Weekly Member Activity Report (outbound by Molina via the sftp site). Enrolled members should also appear in this report. ECM LCM mails the Welcome Letter to the member within three business days of enrolling the member and documents that the letter was mailed to the member via the Contact Form in CCA. Purpose of Contact = ECM Welcome Contact Within five business days of assigning an ECM LCM to the member, the ECM LCM documents their credentials and confirmation of their expertise and skills to serve the individual member in a culturally relevant, linguistically appropriate, and person-centered manner post-enrollment via the Contact Form in CCA.
Pos	Et-enrollment (HRA & Care Plan) ECM LCM checks Availity prior to engaging the member to ensure member is still eligible with our Plan ECM LCM conducts pre-call review by viewing data available in CCA like the Member Dashboard prior, checks the monthly HEDIS/Gaps in Care Report (or CCA Alerts) and if the member has a recent HIF assessment prior to engaging the member
	ECM LCM documents that Availity was checked and that the pre-call review was completed via the Contact Form in CCA. Purpose of Contact: ECM Pre-Call Review Gaps in Care Review ECM LCM completes the HRA with the member, determines member's acuity, and develops the care plan (no later than 90 days from enrollment date) ECM LCM completes condition-specific assessments (if applicable) with the member and documents completion of the
	assessment(s) via the Contact Form in CCA Main health concern is incorporated into ECM care plan as Main Case Name (i.e. <i>ECM- Diabetes</i>) and all other active concerns as identified in the HRA including Behavioral health and community based Support services, i.e. LTSS. ECM LCM will also update the care plan based on outcome(s) of condition-specific assessments. Goals should be written in SMART format with all outcomes measurable and prioritized



Enrollment Process Checklist

Enrollment into ECM (Successful Engagement)

	□ ECM care plan contains Problem, Goal, Intervention, Outcome, and Barrier
	☐ ECM LCM conducts ICT with Clinical Consultant and discusses the member's CA-HRA and care plan. The Clinical Consultant provides input (as needed). ECM LCM documents on behalf of the Clinical Consultant their review via the Contact Form in CCA.
	☐ ECM LCM <u>is required to obtain member consent</u> when developing the care plan and anytime the care plan is updated. This should always be documented in CCA's Care Plan and Contact Form.
	ECM LCM will mail a copy of the Care Plan and ECM Care Plan letter to the member, as well as provide a copy of the care plan to the member's PCP along with the PCP ECM Care Plan letter within 90 days of enrolling the member (Best
	Practice: within three business days of completing the care plan) ECM LCM documents the completion of the CA-HRA, discussion of care plan goals with the member, and notes member
	consent was obtained via the Contact Form in CCA. Purpose of Contact = ECM Assessment Care Plan Development Revision (if both the HRA and Care Plan were completed on the same day)
	Depending on member needs, the ECM LCM should also administer condition-specific assessments. If the PHQ-9 or PTSD 5 assessments were administered, the ECM LCM will need to mail Molina's ECM PHQ-9 PCP Notification Letter and PTSD 5 PCP Letter to the member's PCP. These letters are not found in CCA. Molina's ECM Team has provided the
	templates. ECM LCM will set a reminder to complete the HRA Reassessment within six months from the initial HRA completion date. ECM LCM sets reminders to follow up with the member to continue to provide ECM services every month
	If a member requested the Advance Directives booklet during the completion of the CA-HRA and never received the information or if the member needs to read the booklet in a different language - Task Janna Hamilton for "5 wishes" in CCA
Pos	t-enrollment (Post Completion of Initial HRA & Care Plan)
	ECM LCMs will engage members every month and provide ECM services; this includes educating/coaching the member
	and utilizing Healthwise Knowledge Base (available in CCA)
	ECM LCM will refer members to services such as community support services, LTSS, IHSS, etc., as applicable
	ECM LCM will continue to check Availity before engaging the member to ensure the member is still eligible with our Plan
Ш	ECM LCM will continue to complete the pre-call review by viewing data available in CCA like the Member Dashboard prior, checks the monthly HEDIS/Gaps in Care Report (or CCA Alerts) and if the member has a recent HIF assessment
	prior to engaging the member. This will help detect new patterns of care. ECM LCM will continue to document that Availity was checked and that the pre-call review was completed via the
	Contact Form in CCA. Purpose of Contact: ECM Pre-Call Review Gaps in Care Review
	ECM Provider will continue to report all outreaches (regardless of outcome) via the Contact Form in CCA and clearly note the outcome of the contact
	ECM Provider will continue to update the care plan with the member. The care plan must be updated every six (6)
	months at a minimum from the last update or more frequently upon changes in the member's health status or condition.
	ECM Provider will continue to administer CA HRAs (reassessments), condition-specific assessments (as needed), and Transitions of Care Assessments
	ECM Provider will review the Weekly Member Activity Report (outbound by Molina via the sftp site) as part of their
	oversight and monitoring activities. Molina recommends that our ECM Providers conduct internal audits to ensure compliance with Molina/Regulatory requirements.
П	Any member with low acuity or well-managed members should be reassessed for program graduation or referred to
	Molina CM for a lower level of care.
Cas	e Conferences (ICT Meetings)
	ECM LCM will conduct and participate in case conferences to help ensure that the member's care is continuous and
	integrated among all service providers. A case conference will need to occur within 60 days of identified need,
	dependent on the acuity of the situation. ECM LCM will report all ICT meetings via the Contact Form in CCA. Purpose of Contact: ECM ICT Meeting
NΔι	L & BH Crisis Follow-Ups
	Molina ECM Team will inform ECM Providers if we identify a member who called the Nurse Advise Line (NAL) or the BH
_	Crisis Line.



Enrollment Process Checklist Enrollment into ECM (Successful Engagement) ECM LCM will need to follow up with the member within 24-48 hours from the date of notification and assist the member with any care coordination needs ECM Provider will document outreach via the Contact Form in CCA: Purpose of Contact =ECM|Follow-up (for NAL follow-up) Purpose of Contact= ECM | BH Crisis Call Follow-Up (for BH Crisis Follow-up) **Transitions of Care** ECM Provider will review the Daily IP Census Report (outbound by Molina via the sftp site) for any members who have been hospitalized or in an SNF. The report will include MIF members and members who have been enrolled in ECM. For MIF members, use this report to outreach members in the hospital/SNF for enrollment into ECM. When available, Molina ECM Team will also notify the ECM Provider if a member has been hospitalized. ECM LCM must use all tools at their disposal to identify and interact with recently admitted/discharged members ECM LCM will follow up with the member via telephone within two business days of discharge to ensure any follow-up care needs are met, including assisting with scheduling needed follow-up appointments with PCP/Specialist. ECM LCM will conduct a face-to-face visit within seven business days from discharge to determine the member's postinpatient status and any further care needs and complete the Transition of Care assessment ECM LCM is expected to collaborate, communicate, and coordinate with all involved parties. ECM LCM will complete a new HRA with the member, and the care plan should be updated post-discharge to address hospitalization and measures to prevent readmission. ECM LCM should discuss the updated care plan with their clinical consultant for input (as needed) ECM Provider will report completed a new CA-HRA (HRA Reassessment) ECM LCM will discuss the updated care plan with the member and obtain the member's consent ECM LCM will mail a copy of the revised Care Plan and ECM Care Plan letter to the member, as well as provide a copy of the revised care plan to the member's PCP along with the PCP ECM Care Plan letter within 14 business days of updating the care plan (Best Practice: 3 business days of updating the care plan) For Homeless members, the ECM Providers should plan an appropriate place for the member to stay post-discharge from the hospital or SNF, including temporary or permanent housing, and explore Community Supports referrals. ECM LCM will complete a Transitions of Care (TOC) Assessment with the member within seven business days after the member has been discharged from the hospital/SNF. ECM Provider will document all TOC-related outreaches via the Contact Form in CCA. Purpose of Contact: ECM | Post Discharge Outreach | Assessment | Care Plan Development / Revision | Coordination of Services **HRA Reassessments** ECM LCM will complete a new CA-HRA (HRA Reassessment) within six months from the initial CA-HRA completion date (& every six months thereafter). Members might require a new CA-HRA to be completed sooner if they are hospitalized. ECM LCM will revise the care plan if there's a change in a member's condition and discuss the updated care plan with their clinical consultant for input (as needed). ECM LCM will discuss the updated care plan with the member and obtain the member's consent. ECM LCM will mail a copy of the revised Care Plan and ECM Care Plan letter to the member, as well as provide a copy of the revised care plan to the member's PCP along with the PCP ECM Care Plan letter within 14 business days of updating the care plan (Best Practice: 3 business days of updating the care plan). ECM Provider will document all HRA and Care Plan outreaches via the Contact Form in CCA. Purpose of Contact: ECM Assessment | Care Plan Development / Revision. Medi-Cal SPD Members If an existing Medi-Cal member changes product lines and is designated as "Seniors and Persons with Disabilities (SPD)," a new HRA must be completed within 30 days of the member's enrollment as SPD. The Molina ECM Team will send reminders as the due date approaches. ECM LCM will follow the same steps for completing the CA-HRA and updating the care plan



Grievance Process Checklist

A complaint (or grievance) is when a member has a problem with Molina Healthcare or a provider or the health care or treatment they received from a provider. The member has the right to file a grievance with Molina Healthcare to tell us about their problem. When identifying such problems, the ECM LCM should encourage the member to file a grievance and assist the member in filing the grievance.

Grievance Process							
	If an ECM member has a complaint/grievance, the ECM LCM should educate/assist the member with filing the grievance (please act on this as soon as you identify it). For more information on filing a grievance, please review the latest Member Handbook on the Molina Website. The 2023 Member Handbook is located below: https://www.molinahealthcare.com/members/ca/en-us/-/media/Molina/PublicWebsite/PDF/members/ca/en-us/Medi-Cal/2023-English-Spanish-EOC.pdf						
	Member services will route the grievance to the Appeals & Grievance Team. The Appeals & Grievance Team will review and route the grievance to Molina's ECM Team to request information. Molina's ECM Team will provide member's assigned ECM LCM contact information to the Appeals & Grievance Team (based on ECM LCM information entered in the CCA Address Book) Molina's ECM Team will route the <i>Grievance Response Form</i> to the assigned ECM Provider and give them 48-72 hours to respond to the questions in the form. <i>Keep in mind even if the grievance is not against the ECM Provider, the Appeals & Grievance Team will still want to gather information from the assigned ECM Provider.</i>						
	Depending on the grievance, the ECM LCM might need to make another outreach to the member and document the outcome in CCA via the contact form. ECM Provider will submit their completed Grievance Response Form to Molina's ECM Team.						
	Molina's ECM Team will review the Grievance Response Form and route it to the Appeals & Grievance Team.						
	The Appeals & Grievance Team will review and might ask for updates and/or additional information. The Appeals & Grievance Team might also contact the assigned ECM LCM for information.						
	Molina's ECM Team will contact the ECM Provider and request an update and/or additional information. The requested information will be routed to the Appeals & Grievance Team.						
	The Appeals & Grievance Team will mail a resolution letter to the member and include the assigned ECM LCM's contact information.						



Disenrollment Process Checklist

ECM LCMs should only disenroll members enrolled in ECM and ready to be disenrolled from the program. A disenrollment is not needed for MIF members who declined ECM or are UTC.

ı	Disenrollment Process						
UTC Members							
		The ECM LCM will complete two months' worth of attempts; this includes four non-mail attempts and mailing the <i>ECM Post Opt-In UTC Letter</i> to the address on record (in CCA) during month one and then if the member continues to be UTC, extend those attempts to the 2 nd month (3 additional non-mail attempts and mailing the <i>ECM Post Opt-In UTC Letter</i>). If the member continues to be UTC by the end of the 2 nd month, the ECM LCM will proceed with disenrolling the member from the program by completing the Disenrollment Form in CCA and indicating the disenrollment reason: <i>ECM LCM has been unable to connect with the member after multiple attempts</i> . The member will need to be disenrolled no later than the last day of the 2 nd month.					
[After mailing the ECM Post Opt-In UTC Letter to the member, the ECM LCM should wait a couple of days (recommend waiting about one week) to allow time for the member to receive the letter and reach out to their ECM LCM. Do not mail the letter on the same day you are disenrolling the member. If the member continues to be UTC within a week of mailing the letter, the ECM LCM should proceed with disenrolling the member from ECM no later than the last day of the month.					
		ECM LCM will document all outreaches via the Contact Form in CCA. The Outcome of Contact = Left Message, Disconnected, Invalid Phone #, No Answer, Requested Later Contact. The Outcome of Contact for mailing letter=Other. The Outcome of Contact Other: Mailed Letter					
[ECM LCM will complete the "ECM Disenrollment Reason Additional Information" box under the Disenrollment Form; see the example below:					
		Exhausted non-mail attempts, mailed ECM Post Opt-In UTC Letter					
l		ECM LCM will close the member's milestones, care plan, and pending tasks, remove their contact information from the Address Book, and remove themselves from the Assignments.					
	Mei	mber who declined ECM					
		For members who no longer wish to be in the ECM Program, the ECM LCM will proceed with disenrolling the member from the program by completing the <i>Disenrollment Template</i> and indicating disenrollment reason: <i>Member no longer wishes to receive ECM or is unwilling to engage.</i> ECM LCM should not delay disenrolling the member from ECM if the member declines ECM. ECM LCM is to use the decline date as the date of disenrollment in the Disenrollment Form in CCA.					
[ECM LCM will mail the Post Opt-In Decline letter to the member before disenrolling the member from ECM. If the ECM LCM is unable to mail the Post Opt-In Decline Letter to a member due to no address on record or the wrong address, the ECM LCM will indicate this in the "ECM Disenrollment Reason Additional Information" box under the Disenrollment Form. ECM LCM will document the outcome of the member discussion (member declined ECM) via the Contact Form in CCA, in					
		addition to documenting (separately) that the Post Opt-In Decline Letter was mailed to the member. The Outcome of Contact = Requested No Further Contact. The Outcome of Contact for mailing letter=Other. The Outcome of Contact Other: Mailed Letter					
		ECM LCM will complete the "ECM Disenrollment Reason Additional Information" box under the Disenrollment Form; see the example below: Member declined ECM, mailed ECM Post Opt-In Decline Letter					
[ECM LCM will close the member's milestones, care plan, and pending tasks, remove their contact information from the Address Book, and remove themselves from the Assignments.					
	Mei	mber who met all care goals					
[For members who are ready to graduate from the ECM Program because they are well-managing their conditions and have met all their care plan goals, the ECM LCM will proceed with disenrolling the member from the program by completing the Disenrollment Form in CCA and indicating disenrollment reason: <i>All care goals are met</i> .					
[ECM LCM will document the outcome of member discussion (ECM LCM informing the member they are graduating					
		from the ECM Program) via the <i>Contact Form Template</i> .					
[ECM LCM will complete the "ECM Disenrollment Reason Additional Information" box under the Disenrollment Form; see					
		the example below: Member is ready to graduate. Discussed with the member, and the member agreed.					



	Disenrollment Process						
	ECM LCM will close the member's milestones, care plan, and pending tasks, remove their contact information from the Address Book, and remove themselves from the Assignments.						
Me	mber is ready to transition to a lower level of care						
	If the ECM LCM identifies that the member is ready to be downgraded to a lower level of care management (Molina CM), the ECM LCM will proceed with disenrolling the member from the ECM Program by completing the Disenrollment Template and indicating disenrollment reason: Member is ready to transition to a lower level of care						
	ECM LCM will document the outcome of the member discussion (ECM LCM informing the member they are being referred to Molina's CM and are being disenrolled from the ECM Program) via the <i>Contact Form in CCA</i> .						
	ECM LCM will complete the "ECM Disenrollment Reason Additional Information" box under the Disenrollment Form; see the example below: Completed direct referral to Molina's CM						
	ECM LCM will complete the Direct Referral to Molina CM in CCA before disenrolling the member ECM LCM will close the member's milestones, care plan, and pending tasks, remove their contact information from the Address Book, and remove themselves from the Assignments.						
Ме	mber is enrolled in a duplicative program.						
	If the ECM LCM identifies that the member is in a duplicative program (e.g., hospice, CCM, MSSP, etc.), the ECM LCM will proceed with disenrolling the member from the ECM Program by completing the Disenrollment Form in CCA and indicating disenrollment reason: <i>Member is enrolled in a duplicative program</i> .						
	ECM LCM will document the outcome of member discussion (ECM LCM informing the member they are being disenrolled from the ECM Program because they are already receiving the same care management services through another program) via the Contact Form in CCA.						
	ECM LCM will complete the "ECM Disenrollment Reason Additional Information" box under the Disenrollment Form; see the example below: Member in CCM and requested to opt-out of ECM						
	ECM LCM will close the member's milestones, ECM care plan, and pending tasks, remove their contact information						
	from the Address Book, and remove themselves from the Assignments.						
Ме	mber not enrolled in Molina Medi-Cal Program.						
	If the ECM LCM identifies that the member has lost eligibility with Molina Medi-Cal Program (reviewed Availity or member informed ECM LCM), the ECM LCM will proceed with disenrolling the member from the ECM Program by completing the Disenrollment Form in CCA and indicating disenrollment reason: <i>Not enrolled with Molina Medi-Cal program</i> .						
	ECM LCM will document the outcome of member discussion (ECM LCM informing the member they are being disenrolled from the ECM Program because they are no longer in the Molina Medi-Cal Program) via the Contact Form in CCA.						
	ECM LCM will complete the "ECM Disenrollment Reason Additional Information" box under the Disenrollment Form; see the example below: Member lost eligibility with Molina						
	ECM LCM will close the member's milestones, care plan, and pending tasks, remove their contact information from the Address Book, and remove themselves from the Assignments.						
Me	Member passed away.						
	If the ECM LCM identifies that the member has passed away, the ECM LCM will proceed with disenrolling the member from the ECM Program by completing the <i>Disenrollment Form in CCA</i> and indicating the disenrollment reason: Member passed away.						
	ECM LCM will document the outcome of the discussion with the individual who informed ECM LCM that the member						
	passed away (e.g., member's family or friend) via the Contact Form in CCA. ECM LCM will complete the "ECM Disenrollment Reason Additional Information" box under the Disenrollment Form; see the example below:						
	Informed by the member's sister, Jane Smith, that member passed away on 9/1/2022						



Disenrollment Process					
ECM LCM will close the member's milestones, care plan, and pending tasks, remove their contact information from the Address Book, and remove themselves from the Assignments.					
Note					
 Once a member is disenrolled from the ECM Program, the member becomes restricted in CCA, and you can no longer access the member's profile. An ECM Enrollment Assessment does not need to be completed after disenrolling a member. 					
Member is Incarcerated.					
 ☐ If the ECM LCM identifies that the member has been incarcerated, the ECM LCM will proceed with disenrolling the member from the ECM Program by completing the Disenrollment Form in CCA and indicating disenrollment reason: Incarcerated. ☐ ECM LCM will document the outcome of member discussion (ECM LCM informing the member they are being disenrolled from the ECM Program because they are incarcerated) via the Contact Form in CCA. ☐ ECM LCM will complete the "ECM Disenrollment Reason Additional Information" box under the Disenrollment Form; see the example below: Member lost eligibility with Molina 					
Member lost eligibility with Molina					
ECM LCM will close the member's milestones, care plan, and pending tasks, remove their contact information from the Address Book, and remove themselves from the Assignments.					
Member switched Health Plans					
 □ If the ECM LCM identifies that the member has lost eligibility with Molina Medi-Cal Program (reviewed Availity or member informed ECM LCM), the ECM LCM will proceed with disenrolling the member from the ECM Program by completing the Disenrollment Form in CCA and indicating disenrollment reason: Switched Health Plans □ ECM LCM will document the outcome of member discussion (ECM LCM informing the member they are being disenrolled from the ECM Program because they are no longer in the Molina Medi-Cal Program) via the Contact Form in CCA. 					
ECM LCM will complete the "ECM Disenrollment Reason Additional Information" box under the Disenrollment Form; see the example below: Member lost eligibility with Molina					
ECM LCM will close the member's milestones, care plan, and pending tasks, remove their contact information from the Address Book, and remove themselves from the Assignments.					
Member moved out of the county.					
 ☐ If the ECM LCM identifies that the member has moved out of the county (member informed ECM LCM), the ECM LCM will proceed with disenrolling the member from the ECM Program by completing the Disenrollment Form in CCA and indicating disenrollment reason: Moved out of the county. ☐ ECM LCM will document the outcome of member discussion (ECM LCM informing the member they are being disenrolled from the ECM Program because they are no longer in the county in which they were being provided services) via the Contact Form in CCA. ☐ ECM LCM will complete the "ECM Disenrollment Reason Additional Information" box under the Disenrollment Form; see the example below: Member lost eligibility with Molina. 					
ECM LCM will close the member's milestones, care plan, and pending tasks, remove their contact information from the Address Book, and remove themselves from the Assignments.					
Member moved out of the Country.					



Disenrollment Process					
 □ If the ECM LCM identifies that the member has moved out of the Country (member informed ECM LCM), the ECM LCM will proceed with disenrolling the member from the ECM Program by completing the Disenrollment Form in CCA and indicating disenrollment reason: Moved out of the country. □ ECM LCM will document the outcome of member discussion (ECM LCM informing the member they are being disenrolled from the ECM Program because they are no longer in the county in which they were being provided services) via the Contact Form in CCA. □ ECM LCM will complete the "ECM Disenrollment Reason Additional Information" box under the Disenrollment Form; see the example below: Member lost eligibility with Molina 					
ECM LCM will close the member's milestones, care plan, and pending tasks, remove their contact information from the Address Book, and remove themselves from the Assignments.					
Unsafe behavior or environment					
 If the ECM LCM identifies that the behavior or environment is unsafe to work in, the ECM LCM will proceed with disenrolling the member from the ECM Program by completing the Disenrollment Form in CCA and indicating disenrollment reason: Unsafe behavior or environment. ■ ECM LCM will document the outcome of member discussion (ECM LCM informing the member they are being disenrolled from the ECM Program because they are no longer in the county in which they were being provided services) via the Contact Form in CCA. ■ ECM LCM will complete the "ECM Disenrollment Reason Additional Information" box under the Disenrollment Form; see the example below: Member lost eligibility with Molina. 					
ECM LCM will close the member's milestones, care plan, and pending tasks, remove their contact information from the Address Book, and remove themselves from the Assignments.					
Returning Members					
If the member returns your call after they have been disenrolled from ECM and wishes to continue with the ECM Program, the member will need to be re-enrolled. Please complete a Molina ECM Referral Form and submit it to Molina's ECM Team: MHC_ECM@MolinaHealthCare.Com. Molina's ECM Team will contact you with the next steps.					



Molina ECM Reports

Below is a list of all the reports that Molina's ECM Team provides to our ECM Providers. ECM Providers are expected to review these reports. If you encounter any discrepancies with any of these reports, please notify Molina's ECM Team immediately: MHC_ECM@MolinaHealthCare.Com

Report	Description	Format	Method of Distribution	Frequency
Staffing & Capacity	ECM Providers are to report their staffing and capacity for their ECM Team on a quarterly basis.	Excel File	Manually via email	Quarterly
MIF Eligibility File (aka TEL)	List of ECM Eligible members assigned to each ECM Provider. For use in outreach and enrollment.	Excel file	Manually via secure email	Monthly
Member Activity Report	Post opt-in ECM activity by the member. Includes most recent contact date; HRA completion date; ICP due date; assigned ECM Lead CM. Refer to the report for all fields. ECM Providers must review this report as part of their oversight and monitoring activities and reconcile against capitation reports.	Excel file	sFTP	Daily
IP Census Report	ECM Eligible & Opt-in members who are currently inpatient (Hospital & SNF). Utilize this report in addition to an email notification from Molina for transition of care (ToC) activities	Excel file	sFTP	Daily
HEDIS/Gaps in Care Report	Preventative care measures. ECM LCM is to educate the member on the importance of preventative care, discuss details of missing HEDIS/ Gaps in Care measure, and assist member with care coordination to help remove potential barriers. Report should align with CCA Alerts and Member Dashboard Care Gaps section.	Excel file	sFTP	1 st of the Month
Monthly Capitation Details	Cap reports with member details are available through the Financial Exchange Services (FES) portal. Reports are available within one day of the capitation payment being generated.	Excel	FES	Monthly

Note: Reports may have a time lag of one or two business days due to the overnight update process.



ECM Payment Information

The File Exchange Services (FES) Portal provides capitation payment reports with member-level details available through the FES portal. Reports are available within one day of the capitation payment being generated.

If your organization needs access to FES, please email the name, organization, and email of each person requesting FES access to the ECM team: MHC ECM@MolinaHealthcare.com. We recommend each organization requests access for at least two employees: one person from your Finance/Accounting Department and one person from your ECM team. Upon being granted access, users will receive an email with the FES login and password. Access FES at the following link: https://fes.molinahealthcare.com/FES/login. For password resets or login information, email the Molina EDI team at the following mailbox: edi.encounters@molinahealthcare.com. We recommend using the EDI email address to report issues rather than the phone number on the portal, as the email has a faster response time. Note that if you contract with Molina for multiple programs/lines of business other than ECM (e.g., Medi-Cal, Medicare, Marketplace), you will need two different logins: one for ECM and one for all other lines of business.

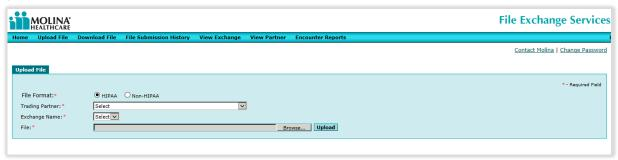
INSTRUCTIONS

Step 1: Upload File

After logging into the FES portal, click on the Upload File header. The upload file page will be displayed. Below fields should be displayed.

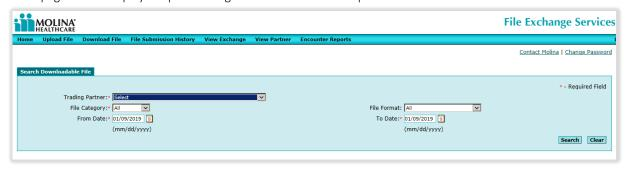
- File Format
- Trading Partner
- Exchange Name
- File to be uploaded.

Select the file format, Trading Partner and Exchange Name. Then select the file to be uploaded and click on upload.



Step 2: Download File

Below page will be displayed upon clicking on the Download File option.



Below fields should be displayed.

- Trading Partner
- •File Category
- •File Format



